

## **EIM Stakeholder Meeting**

Dec 18, 2018 9am -12pm Rates Hearing Room



## For our WebEx and phone participants:

- We have muted all calls on entry, if you have a question, you will need to unmute by using \*6. Then please identify yourself by name and let us know who you represent.
- Please do not put this call on hold OR take other calls while you are dialed into this one.
- If we identify a noisy line, you may be disconnected from the meeting.

# Agenda

~ ~	. ~	$\sim$	$\sim$ =
9:0	11 1.	_🔾 🔾 •	115
J. C	$\mathcal{O}^{-}$	⁻	$\mathbf{U}$

• Welcome, Safety Moment, Introductions

$$9:05 - 9:10$$

Topics for Today's Meeting

• Review of BPAs EIM Principles

• Review Timeline

$$9:10 - 10:30$$

• Settlements Discussion

$$10:30 - 10:40$$

• Break

$$10:40 - 11:30$$

• Continue Settlements Discussion

• Non-Federal Generation Participation

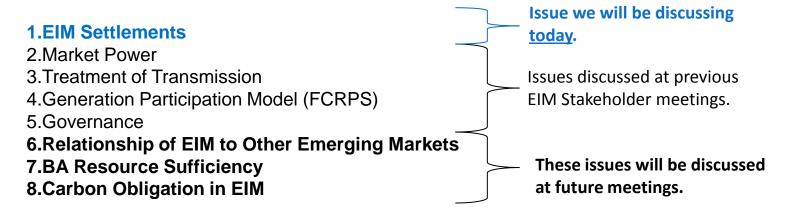
11:30 - Noon

Next Steps

Question and Answer Session

## **Topics For Today's Meeting**

- Review of EIM Stakeholder Topics Discussed to Date
- Timeline Review
- Issues that BPA presented at the July 24<sup>th</sup> EIM Stakeholder meeting that we will be discussing in more depth <u>today</u>:



- Non-Federal Generation Participation
- Question and Answer Session

## **Statement of BPA's Principles:**

- 1. Participation is consistent with statutory, regulatory, and contractual obligations.
- 2. Maintain reliable delivery of power and transmission to our customers.
- 3. Resource participation in the EIM is and always will be voluntary.
- 4.BPA's decision to participate in the EIM will be based on a sound business rationale.

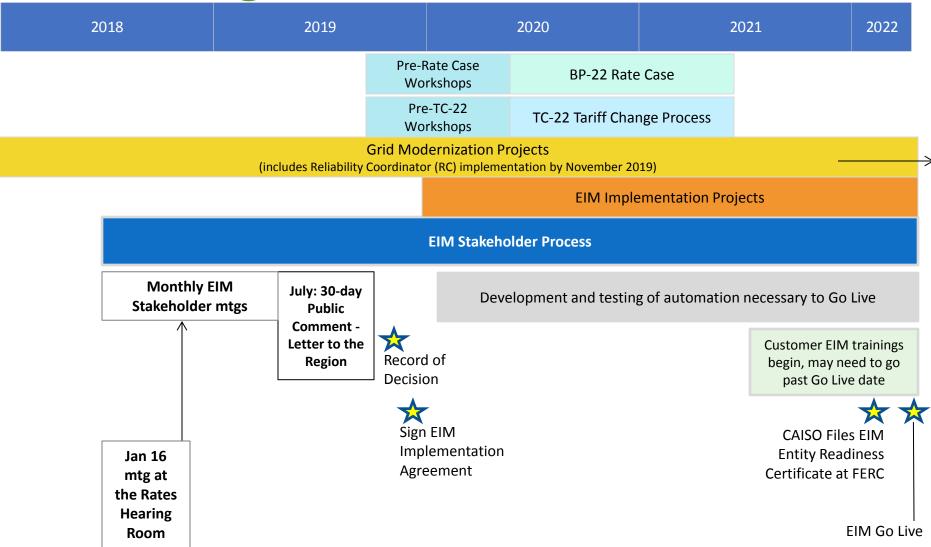
## Timeline Leading up to the ROD

Agendas for previous and future monthly EIM Stakeholder meetings:



Signing of the EIM Implementation Agreement authorizes BPA to begin spending on EIM implementation projects with the CAISO but does not bind BPA to join the EIM.

# **BPA's High Level EIM Timeline**



# EIM Settlements – Introduction to BPA's Approach



## **Goal for Today**

- Educate on processes and impacts regarding BPA's relationship with the Market Operator (CAISO) to better prepare you for ongoing EIM stakeholder engagement regarding settlements:
  - Introduction to BPA's EIM Settlements Scoping Approach
  - Overview of Settlement Interactions if BPA joins the EIM
  - Educate on existing EIM processes
  - Review BPA's identified EIM Settlement process challenges
  - Work through some simple EIM Settlement Scenarios

• **Disclaimer:** All scoping efforts have been / are being completed under the assumption that BPA will join the Energy Imbalance Market (EIM), although no determination has been made. The remaining slides are reflective of this assumption.

## Long-Term EIM Settlements Objectives

- Establish an EIM Settlements function which
  - Supports BPA's Strategic Plan objectives
  - Supports ease of doing business with BPA for our customers in a simplified process to the extent possible.
  - Enables transparency of processes and information with BPA's customers
  - Provides high quality (accurate and timely) outputs for our customers

## **EIM Settlements Learning Approach**

- EIM Settlements Scoping Task (April July 2018)
  - Understand requirements for a successful EIM Settlements function at BPA.
  - Understand challenges and impacts to BPA and our customers

#### Information Gathering

- CAISO Web Based Trainings
- Benchmarking with existing EIM Entities
- CAISO Business Practice Manuals & Configuration Guides
- External Training Courses
- Internal SME knowledge

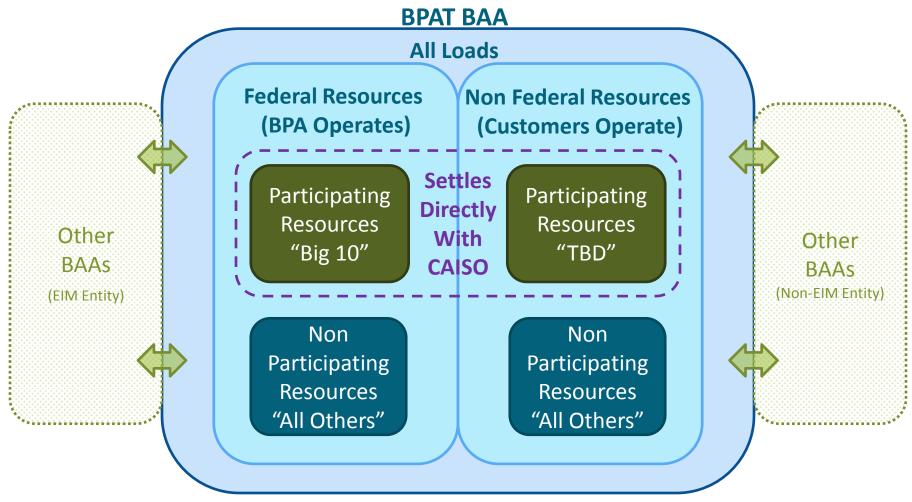
## **EIM Settlements Learning Approach**

- Initial scoping determined that continued analysis should occur
  - What should we do <u>now</u> to be prepared if BPA decides to join the market?
    - Preliminary evaluation of internal processes and functions to prepare for organizational changes
      - Alignment with interconnected Grid Mod projects
    - Further knowledge development about market settlement impacts
    - Improvement of existing CAISO settlement processes

# **EIM Settlements Interactions**



#### EIM Settlement Interactions – Alternate View



# EIM Settlements – Current Processes Overview



## What are EIM Settlements

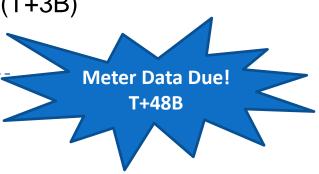
- Processes related to, and resulting in, the invoicing of charges and credits for EIM activity.
  - Settlements-Related Data Submission and Collection
  - Shadow Settlements (Validation)
  - Invoicing of EIM Charge Codes
  - Payment and Receipt of Funds for EIM Charges and Credits
  - Settlements-Related Dispute Management
  - Pre-Settlements & Market Operations Feedback

#### EIM Settlements – CAISO Process

- CAISO invoices the EIM Entity and Participating Resource Scheduling Coordinators weekly for EIM Settlements
  - Wednesday, by 10:00 AM (exceptions for holidays)
    - Invoice = payment is owed to CAISO
    - Payment Advice = CAISO owes money to you
- All payments for weekly invoices are due by 10:00 AM, 4 business days after the date the invoice is published
  - Typically, 10:00 AM the following Tuesday
- CAISO pays out on Payment Advices by 2:00 PM the same day (+4B)

#### EIM Settlements – CAISO Process

- Settlement statements are published <u>daily</u> by CAISO for at least 3, and up to 7, versions
  - Trade Day + 3 Business Days (T+3B)
  - T+12B
  - − T+55B <sup>5</sup>
  - T+9M (Months)
  - T+18M
  - T+33M
  - T+36M
- Settlement statements are included on the Invoice following the statement publish date
- CAISO has a formal dispute process whenever there are questions or discrepancies with the settlement statements or invoices



#### EIM Settlements – CAISO Process

- CAISO disputes are based on the <u>Settlement</u> <u>Statement</u> (SS)
  - The time allowed to file is based on the SS published date (not the invoice published date)

<b>Settlement Statement</b>	<b>Dispute Deadline</b>	<u>Disputable Content</u>	
T + 3B	Not disputable	Not disputable	
T + 12B	T +26B	All content except estimated meter data	
T + 55B	T + 77B	All statement content	
T + 9M (+ 194B)	T + 10M (+ 216B)	Incremental changes from T + 55B	
T + 18M (+ 383B)	T + 19M (+ 405B)	Incremental changes from T + 9M	
T + 33M (+ 693B)	T + 34M (+ 715B)	Incremental changes from T + 18M	
T + 36M (+ 759B)	Not disputable	Not disputable	

## **EIM Settlements Application**

- Generating Resources
  - Participating
    - Elective (voluntary) participation by offering resource bids into the EIM
    - Has a distinct, direct relationship with CAISO (PRSC)
      - Big 10 hydro FCRPS
      - Non-Fed TBD
  - Non-Participating
    - Applies to all generating resources within BAA which do not voluntarily participate
- Interchange (CAISO's calls it Intertie)
  - Points of interchange between neighboring BAAs to the EIM Entity
- Load
  - All load in the BAA

Reminder: All settlements occur between CAISO and the EIM Entity (EESC), **except** settlements for Participating Resources which settle between CAISO and the Participating Resource Scheduling Coordinator (PRSC) directly

- CAISO currently settles on 42 distinct Charge Codes
  - 5 are applicable only to the Participating Resource Scheduling Coordinator
  - 12 are applicable only to the EIM Entity
     Scheduling Coordinator (BPAT)
  - 25 are applicable to either/both

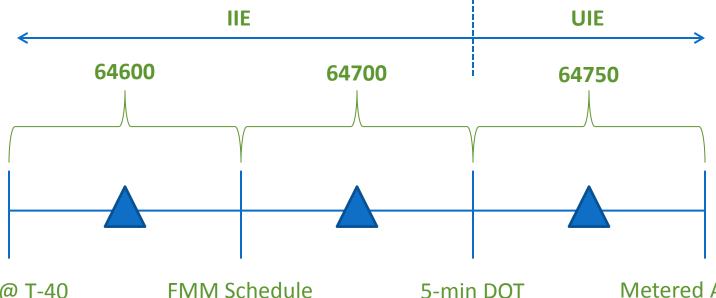
## CAISO Charge Code Categories

- Primary Charges
  - Imbalance Energy
    - Instructed
    - Uninstructed
  - Ancillary Services (e.g. flex ramp)
- Market Clearing / Neutrality / Cost Recovery
  - Cost Recovery (Over/Under Scheduling)
  - Congestion (RT Offsets)
  - Bid Cost Recovery
  - Pass Through Billing (PTB)
  - Invoice Deviation Interest
  - EP Penalty

- Timing / ProcessEfficiency
  - Interest
  - Late Payment Penalty
  - Other (Shortfall Allocation)
- Administrative
  - Grid Management Charge
  - PIRP (Forecasting Service Fee)

## Imbalance Energy

- Fifteen Minute Market (FMM) Instructed Imbalance Energy (CC 64600)
- Real Time Dispatch (RTD) Instructed Imbalance Energy (CC 64700)
- Uninstructed Imbalance Energy (CC 64750)



#### Ancillary Services & Cost Recovery

- Over/Under Scheduling Settlement & Allocation (CC 6045 & CC 6046)
- Real Time Imbalance Energy Offset (CC 64770)
- Flexible Ramp Uplifts
  - Daily Flexible Ramp Up Uncertainty Award Allocation (CC 7077)
  - Monthly Flexible Ramp Up Uncertainty Award Allocation (CC 7078)
  - Daily Flexible Ramp Down Uncertainty Capacity Settlement (CC 7081)
- Real Time Bid Cost Recovery Allocation (CC 66780)
- Real Time Congestion Offset (CC 67740)
- Real Time Marginal Losses Offset EIM (CC 69850)

# EIM Settlement Process Challenges



- Identified potential Challenges
  - Dispute Submission Timing
  - Market Data Transparency
  - Number and Timing of Recalculation Settlement Statements
  - Frequency of CAISO Invoices
  - Settlement Quality Meter Data (SQMD) Submission Timing

## Dispute Submission Timing

- Current EIM Process
  - Average dispute window closes about +21B from the Settlements Statement published date

#### Challenges

- How do we enable BPA's customers the ability to review data and file disputes within CAISO's filing window?
- Ensuring customers have access to settlement data early enough to have an adequate opportunity to review & file a dispute if warranted
  - Customers' capability to process large volumes of data in a relatively short period of time.

#### Market Data Transparency

#### Current EIM Process

- Some data used to calculate EIM Settlement Charge Codes amounts is considered proprietary
- EIM Entities have the flexibility to determine how and which Settlements support data to provide to their customers in addition to their invoices

#### Challenges

- About 5-10% of the Charge Code dollars cannot be 100% verified (Proprietary data)
- Lack of a centralized repository for market data results in inconsistent sharing of supporting Settlements data amongst EIM Entities

#### Number and Timing of Recalculation Settlement Statements

- Current EIM Process
  - Three guaranteed revisions (T+3B, T+12B, T+55B)
  - Likely four additional revisions (T+9M, T+18M, T+33M, T+36M)
    - Recalculation statements could be considered similar to BPA's Prior Period Adjustment (PPA) process
    - Delta issued on next invoice; no historical true-up of invoices

#### - Challenges

- Impacts to financial accounting and reporting
- Timing between revisions T+55B → T+ 36M are lengthy
  - If you're owed money on a true-up of the T+55B statement, you won't receive it until T+9M is published, etc.

#### Frequency of CAISO invoices

- Current EIM Process
  - Weekly invoicing of EIM Entities
  - Mandatory weekly payments to CAISO at +4B
    - Must pay even if a dispute is filed (enables CAISO to retain a revenue neutral position)

#### Challenges

- Bearing the financial burden of the invoice timing discrepancies
  - We don't currently have a good sense of the magnitude of the financial impact
    - » Impacts to cash flow
- BPA Staff resourcing for on-time processing

- Settlement Quality Meter Data (SQMD)
   Submission Timing
  - Current EIM Process
    - SQMD due to CAISO by T+48B
    - \$1,000/day per "meter point" penalty if submitted late

#### - Challenges

- BPA analyzing likely penalties based on historical data given current processes and capabilities, compared to the costs of investing in mitigating actions
  - Reprogramming of meters to report events or other metering investments
  - Increased field personnel to respond to issues
  - Internal meter validation processes

# **EIM Settlement Scenarios**



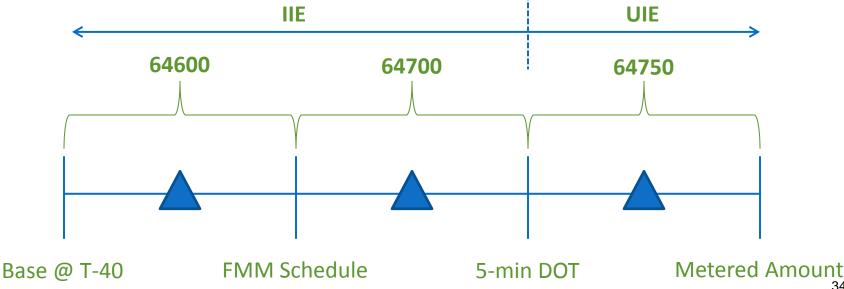
#### **EIM Settlement Scenarios - Context**

- All scenarios will be from the perspective of BPA's relationship with CAISO as the Market Operator
  - Participating Resource (Generating)
  - Non-Participating Resource (Generating)
  - Point-to-Point Interchange Settlement
  - Load Imbalance

 Allocations between BPAT as the EIM Entity and BPA's Customers are To Be Determined, therefore these scenarios will not be covered in this presentation.

## **EIM Settlement Scenario - Context**

- Today we will focus on the primary Charge Codes (CC) related to Imbalance Energy and how they apply in different (common, simplified) scenarios
- All scenarios are based on CAISO's financially-binding schedule submission timeline of T-40
- All volumes will be shown in MWs
- All Locational Marginal Prices (LMPs) will be shown in MWh
- All amounts will be rounded (no decimals)



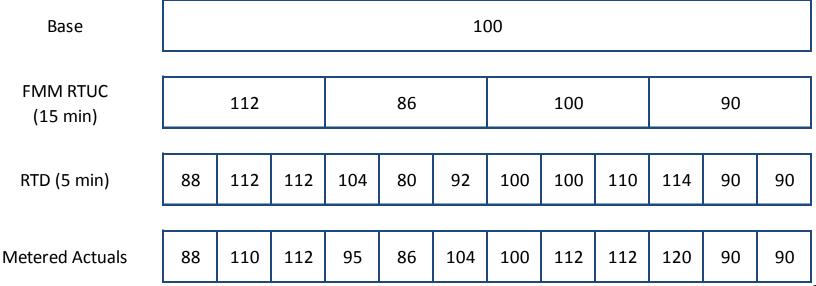
## **EIM Settlement Scenario - Context**

## What is a Locational Marginal Price (LMP)?

- LMPs are the result of the EIM optimization, and represent the marginal cost of providing the next increment of energy demand
  - (i.e. the cost to serve the next MW of load)
- There are thousands of LMP points, or pNodes, within the EIM Area
- LMPs provide price signals that account for the additional costs of electricity caused by congestion, line loss at various points on the electricity grid, and Green House Gas (GHG) compliance for serving California load.
- LMPs allow the EIM to efficiently determine the interaction of energy supply and energy demand

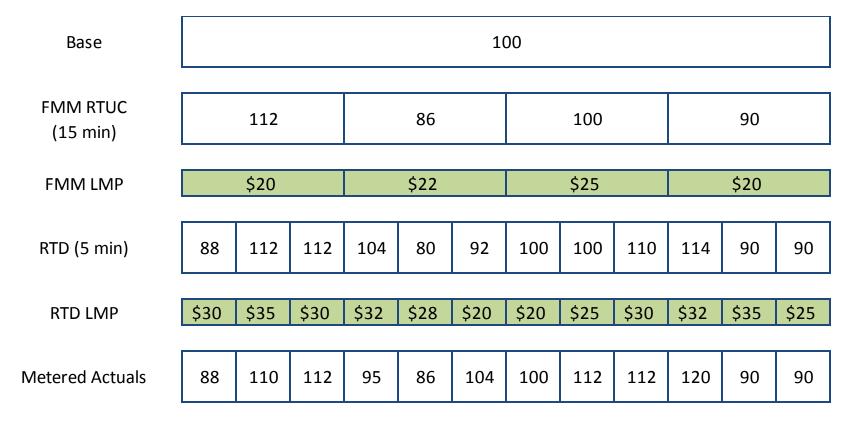
#### **EIM Settlement Scenario - Context**

 There are four main categories of volumes used to calculate the Instructed Imbalance Energy (IIE) and Uninstructed Imbalance Energy (UIE) Charge Codes



#### **EIM Settlement Scenario - Context**

 In addition, there are two LMPs that are used to determine the settlement totals

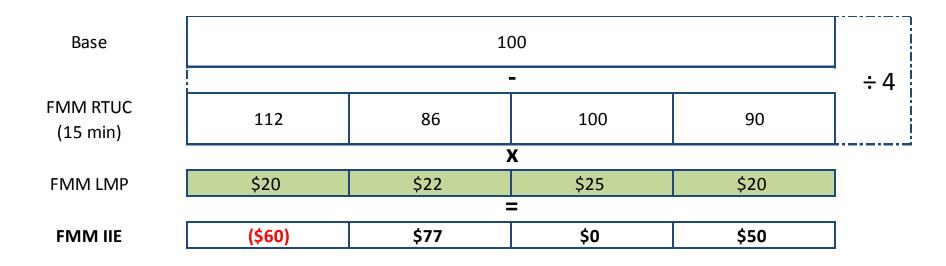


# **Participating Resources**



#### CC 64600: FMM Instructed Imbalance Energy

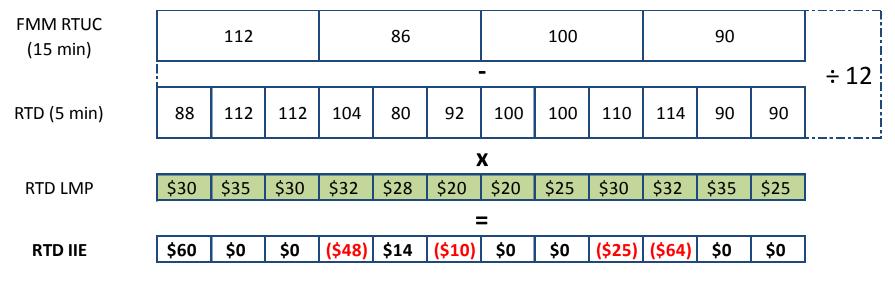
A Base Schedule of 100 MW is submitted by CAISO's financially-binding T-40



Total FMM IIE for the hour = \$67 (charge)

- FMM IIE = (Base FMM RTUC) ÷ 4 x FMM LMP
- FMM IIE<sub>1</sub> =  $(100 112) \div 4 \times $20$
- FMM IIE<sub>1</sub> =  $(-12) \div 4 \times $20$
- FMM IIE<sub>1</sub> = -\$60

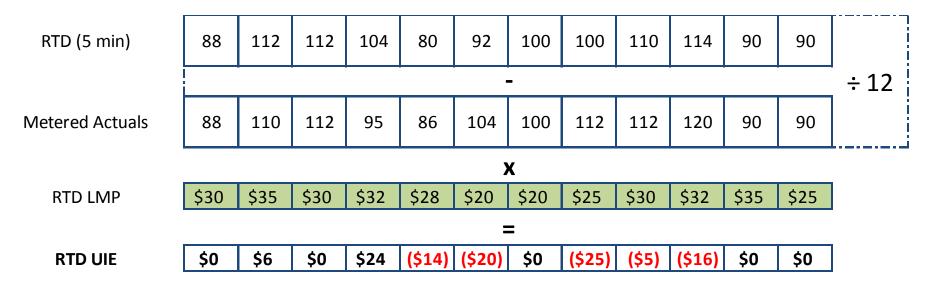
#### CC 64700: RTD Instructed Imbalance Energy



Total RTD IIE for the hour = (\$73) (credit)

- RTD IIE = (FMM RTUC RTD) ÷ 12 x RTD LMP
- RTD IIE<sub>1</sub> =  $(112 88) \div 12 \times $30$
- RTD IIE<sub>1</sub> =  $(24) \div 12 \times $30$
- RTD IIE<sub>1</sub> = \$60

#### CC 64750: RTD Uninstructed Imbalance Energy



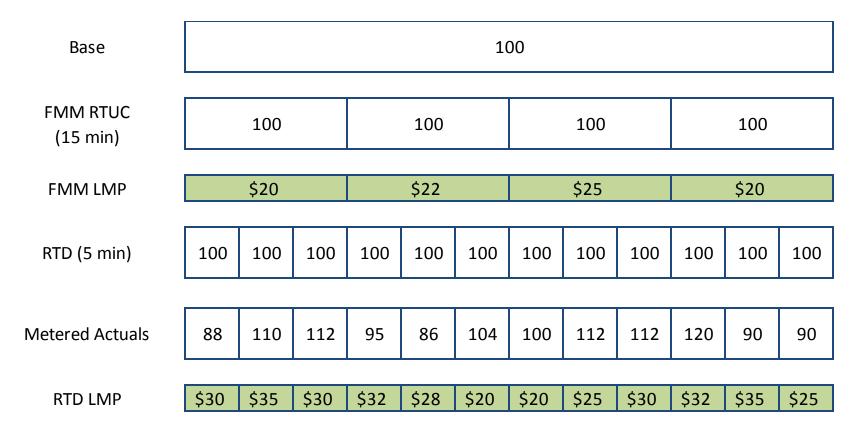
Total RTD UIE for the hour = (\$50) (credit)

- RTD UIE = (RTD Metered Actuals) ÷ 12 x RTD LMP
- RTD IIE<sub>1</sub> =  $(88 88) \div 12 \times $30$
- RTD IIE<sub>1</sub> =  $(0) \div 12 \times $30$
- RTD IIE₁ = \$0

# Non-Participating Resources




- The primary difference for Non-Participating Resources is that the FMM RTUC and RTD values equal the Base Schedule submitted by T-40
  - CAISO does not "instruct" Non-Participating Resource movements

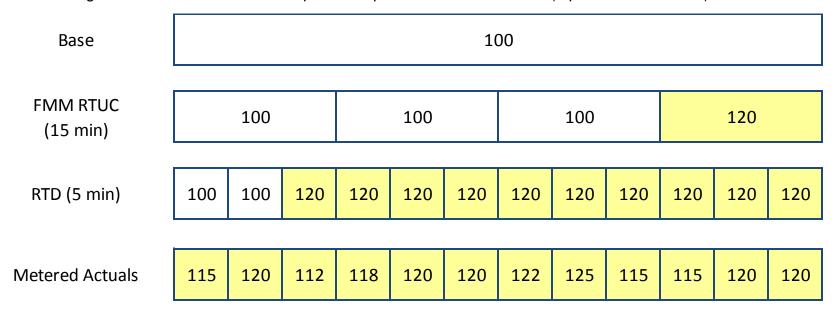


#### CC 64750: RTD Uninstructed Imbalance Energy

- No change to the Base Schedule after T-40
  - Results in \$0 FMM & RTD IIE amounts
  - Will have non-zero RTD UIE amounts if metered actuals differ from the Base Schedule

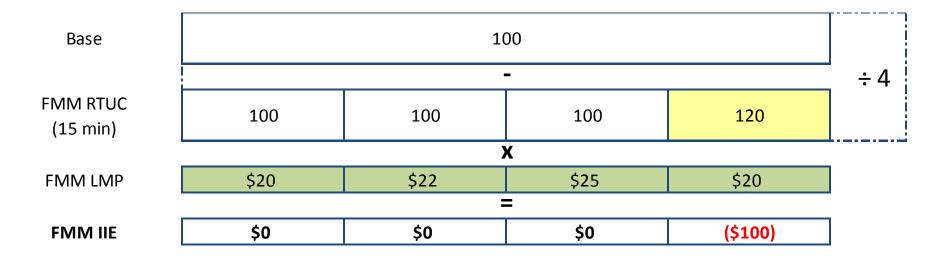


- If the schedule is updated after T-40, there will be IIE settlement impacts
  - E.g. the BAA sends a manual dispatch to operate at 120 MW at T-0 (top of the Trade hour)



- Any market runs that have not initiated will reflect the updated schedule amount.
  - The first 3 FMM runs have already processed (T-37.5, T-22.5, T-7.5)
  - The first 2 RTD runs have already processed (T-7.5, T-2.5)
- Because there was a need to adjust the schedule, it is expected that metered actuals would also increase to reflect meeting the demand.

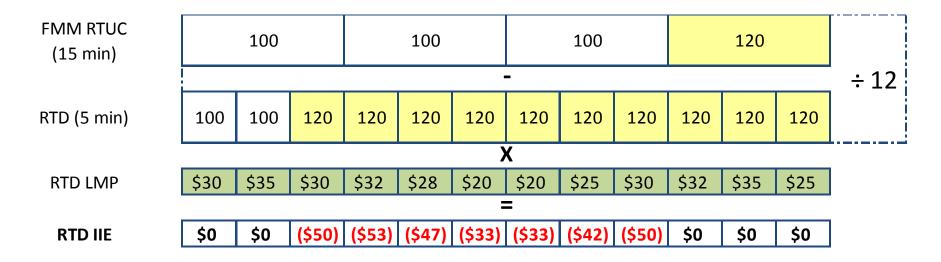
#### CC 64600: FMM Instructed Imbalance Energy



Total FMM IIE for the hour = (\$100) (credit)

- FMM IIE = (Base FMM RTUC) ÷ 4 x FMM LMP
- FMM IIE<sub>4</sub> =  $(100 120) \div 4 \times $20$
- FMM IIE<sub>4</sub> =  $(-20) \div 4 \times $20$
- FMM IIE<sub>4</sub> = -\$100

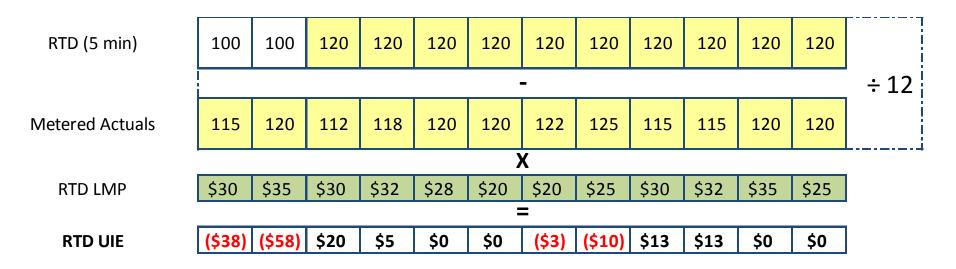
#### CC 64700: RTD Instructed Imbalance Energy



Total RTD IIE for the hour = (\$308) (credit)

- RTD IIE = (FMM RTUC RTD) ÷ 12 x RTD LMP
- RTD IIE<sub>4</sub> =  $(100 120) \div 12 \times $32$
- RTD IIE<sub>4</sub> =  $(-20) \div 12 \times $32$
- RTD  $IIE_4 = -$53$

#### CC 64750: RTD Uninstructed Imbalance Energy



Total RTD UIE for the hour = (\$58) (credit)

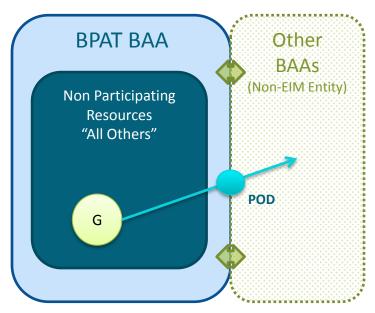
- RTD UIE = (RTD Metered Actuals) ÷ 12 x RTD LMP
- RTD  $IIE_4 = (120 118) \div 12 \times $32$
- RTD IIE<sub>4</sub> = (2) ÷ 12 x \$32
- RTD  $IIE_4 = $5$

# Interchange (Interties)

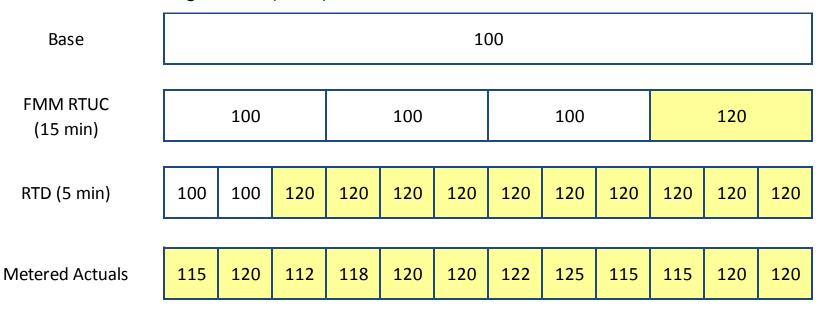


- Interchange settles at the Point of Interchange identified between BAAs
- Imbalance for Interchange is typically only settled as IIE (CC 64600 & CC 64700)
  - The financially-binding Base Schedules for Interchange are owed to CAISO on the same schedule as the Base Schedules for Resources (T-40)
  - If the Interchange Base Schedule is updated after T-40 (e-tag update), non-zero
     IIE will be assessed for the remaining portion of the market hour left to run



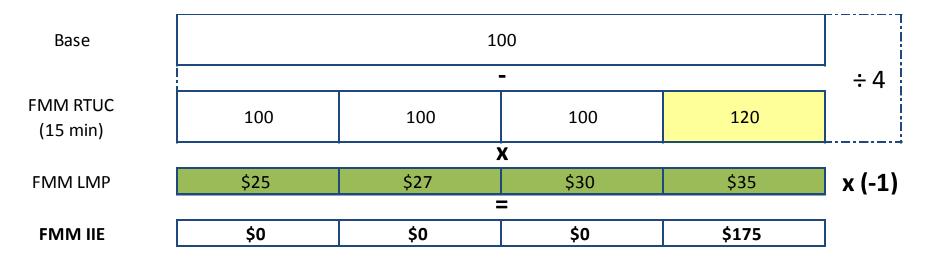


- Using the previous Non Participating Resource example where the schedule is updated after T-40, there will also be an associated tag update after T-40 for the export schedule
  - The Generator was manually dispatched to INC +20 MW, so they will be paid to meet the demand. This was a result of a demand schedule being too low, so there will be payment from the Interchange Point POD since it is the demand that is causing the need to INC.
  - The dollar differences will be in the LMPs at the Non Participating Resource and the Interchange Point (POD)



#### CC 64600: FMM Instructed Imbalance Energy

In this scenario, the LMPs at the Interchange POD are higher than at the Non Participating Resource

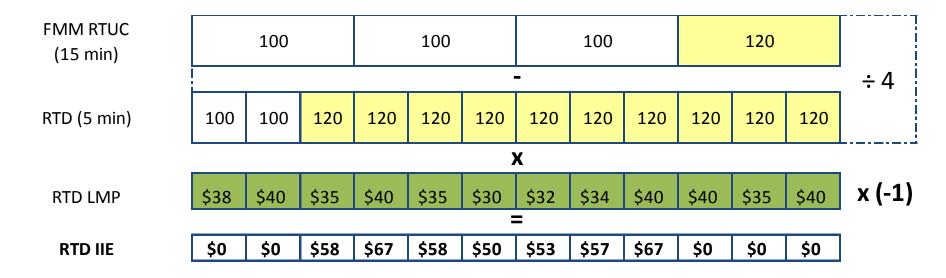


Total Interchange FMM IIE for the hour = \$175 (charge)

- FMM IIE = ((Base FMM RTUC)  $\div$  4 x FMM LMP) x (-1)
- FMM IIE<sub>4</sub> =  $((100 120) \div 4 \times \$35) \times (-1)$
- FMM IIE<sub>4</sub> =  $((-20) \div 4 \times \$35) \times (-1)$
- FMM IIE<sub>4</sub> = \$175

#### CC 64700: RTD Instructed Imbalance Energy

In this scenario, the LMPs at the Interchange POD are higher than at the Non Participating Resource



Total RTD IIE for the hour = \$410 (charge)

- RTD IIE =  $((FMM RTUC RTD) \div 12 \times RTD LMP) \times (-1)$
- RTD IIE<sub>4</sub> =  $((100 120) \div 12 \times $40) \times (-1)$
- RTD IIE<sub>4</sub> =  $((-20) \div 12 \times $40) \times (-1)$
- RTD  $IIE_4 = $67$

- What results, is the following settlement for the Non Participating Resource generator and point of interchange
  - Non-Participating Resource FMM IIE (CC 64600) = (\$100)
  - Non-Participating Resource RTD IIE (CC 64700) = (\$308)
  - Non-Participating Resource RTD UIE (CC 64750) = (\$58)



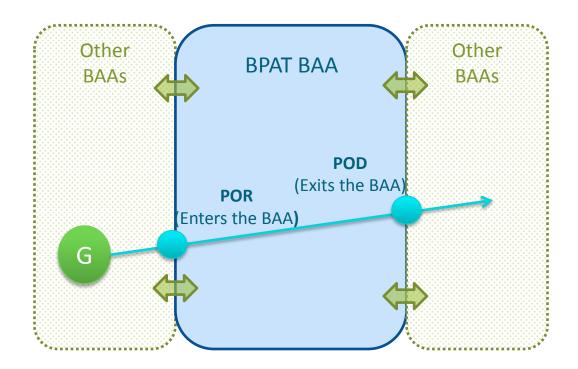
- Interchange FMM IIE (CC 64600) = \$175
- Interchange RTD IIE (CC 64700) = \$410



\$119 charge to the EIM Entity Scheduling Coordinator

#### EIM Settlement Scenario – Wheel-Through Interchange

- Wheel-through Interchange is settled similarly to Pointto-Point
  - Both Interchange Points (POR and POD) will be settled for IIE
    - If one or more of the adjacent BAAs are also an EIM Entity, CAISO will settle for Interchange with each EIM Entity involved
    - If one or more of the adjacent BAAs is not an EIM Entity, CAISO will settle for interchange only with the EIM Entity for that specific Point of Interchange



# **Load Imbalance**

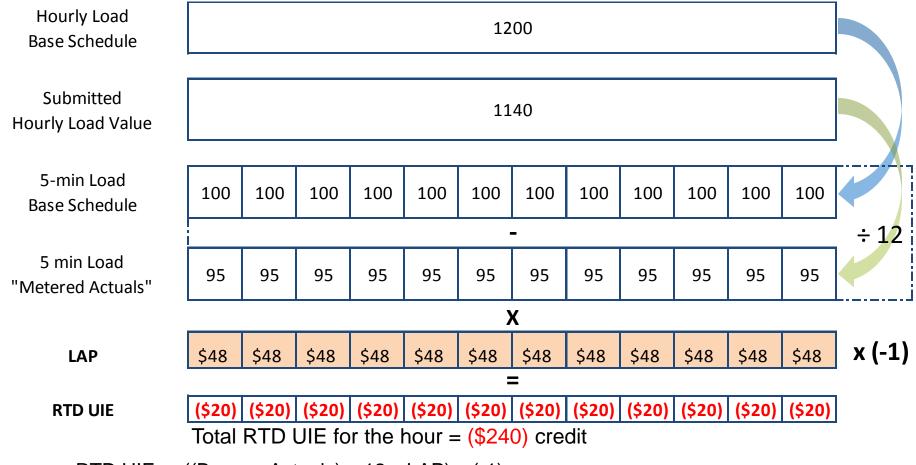


#### **EIM Settlement Scenario – Load Imbalance**

- Load Imbalance is only settled for UIE (CC 64750)
  - Compares the Load Base Schedule to the Load "Metered Actuals"
- Load "Metered Actuals" are determined by a calculation before being submitted to CAISO
  - = Sum(GEN<sub>SQMD</sub>) Sum(INT<sub>SQMD</sub>) Real Time Losses
- Load Settles at a Load Aggregation Point (LAP) price
  - Weighted average of the GEN and INT LMPs for the entire BAA
- Load is submitted to CAISO at the largest granularity of any specific Generation or Interchange meter point submitted, but always settled at the 5-minute LAP
  - If load is submitted at a granularity greater than 5-min, CAISO divides each hour accordingly to get the 5-min load values

#### EIM Settlement Scenario – Load Imbalance

#### CC 64750: RTD Uninstructed Imbalance Energy



- RTD UIE = ((Base Actuals)  $\div$  12 x LAP) x (-1)
- RTD UIE<sub>1</sub> =  $((100 95) \div 12 \times $48) \times (-1)$
- RTD UIE<sub>1</sub> =  $((5) \div 12 \times $48) \times (-1)$
- RTD UIE₁ = -\$20

# In-Flight Work



## **In-Flight Work**

- Metering Inventory and Strategy
- Continued development of Charge Code knowledge
- Define internal processes
- Other Grid Mod projects
  - Customer Portal replacement
  - Customer Billing Center replacement
- The EIM Settlements topic will be revisited during an upcoming EIM Stakeholder meeting, likely in March 2019

# Non-Federal Generation Participation



## Non-Federal Generation Participation

- BPA will develop tools and processes for the non-FCRPS resources becoming EIM Participating Resources.
- Such participation will be offered consistent with principles of open access and non-discrimination.
- BPA has not made any determinations about how the provision of any Ancillary and Control Area Services may need to change under EIM participation, but we do expect to have discussion on topics including, but not limited to, the following as part of BP/TC-22 processes:
  - Resource sufficiency
  - VER/DER integration charges
  - Self-supply of balancing reserves
  - Data and metering requirements for EIM Participating and Non-Participating Resources
  - Scheduling Coordinator Metering Entity services
  - Transmission requirements for Participating Resources
  - Prior notice required by EIM Entity

## **EIM Participating Resource Agreements**

- BPA will determine specific requirements, agreements, and forms unique to BPA as part of its tariff and BP development.
- The following agreements are required for ALL EIM Participating Resources
  - EIM Participating Resource Agreement (CAISO/Resource)
    - http://www.caiso.com/Documents/AppendixB19\_EIMParticipatingResourceAgreement\_Asof\_Jul01\_2014.pdf
  - EIM Participating Resource Scheduling Coordinator Agreement (CAISO/SC)
    - <a href="http://www.caiso.com/Documents/AppendixB20\_EIMParticipatingResource\_SchedulingCoordinatorAgreement\_Asof\_Jul01\_2014.pdf">http://www.caiso.com/Documents/AppendixB20\_EIMParticipatingResource\_SchedulingCoordinatorAgreement\_Asof\_Jul01\_2014.pdf</a>.

## **Next Steps**

- Next meeting scheduled for <u>Wednesday January 16<sup>th</sup></u> at the Rates Hearing Room in the afternoon.
  - WebEx and Phone participation will be available
  - Agenda and materials will be distributed in advance via Tech Forum
- We welcome feedback on this meeting. Your comments will help shape future EIM Stakeholder Meetings, please email us at <a href="techforum@bpa.gov">techforum@bpa.gov</a> and reference "EIM Stakeholder Meeting" in the subject. Comments are due by <a href="mailto:January 3rd">January 3rd</a> Thursday.
- For more information on BPA's EIM Stakeholder process and meetings please visit:

https://www.bpa.gov/Projects/Initiatives/EIM/Pages/Energy-Imbalance-Market.aspx

 For more information on BPA's Grid Modernization Initiative please visit: <a href="https://www.bpa.gov/goto/GridModernization">https://www.bpa.gov/goto/GridModernization</a>

#### **Question and Answer Session**



# Appendix




# Locational Marginal Price (LMP) Examples



### LMPs & GHG

- GHG compliance cost component of the LMP is the rate the market uses to calculate a payment to each generator in an EIM BAA for its output that is determined to serve ISO imbalances. This payment is funded through the price paid within the ISO for imbalance energy embedded in the system marginal cost of energy.
- For resources in an EIM entity's BAA, there are no GHG compliance costs when the resources serve load outside of the ISO. The EIM design allows EIM participating resources to submit two bids: (1) an energy bid and (2) a GHG bid adder.
- To avoid charging EIM entities for GHG compliance outside of California, the LMP of nodes in the EIM footprint outside of the ISO balancing authority area will include a negative GHG component if there is an EIM transfer into the ISO; otherwise, the value is zero.

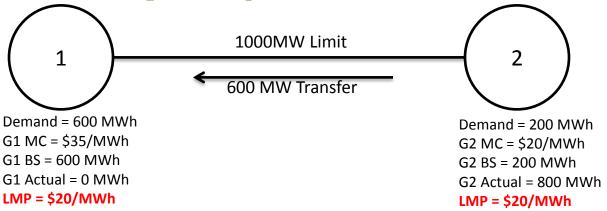
LMP Example



Demand = 600 MWh Generator 1 (G1) Marginal Cost (MC) = \$35/MWh G1 Base Schedule (BS) = 600 MWh Demand = 200 MWh Generator 2 (G2) Marginal Cost (MC) = \$20/MWh G2 Base Schedule = 200 MWh

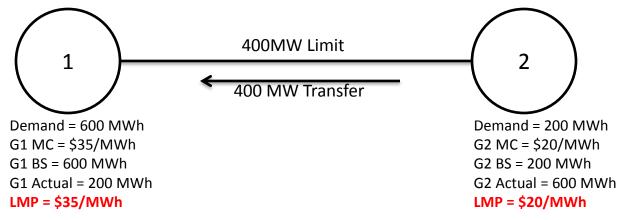
- The marginal cost of energy in zone 1 is higher (\$35) than in zone 2 (\$20).
- Demand is higher in zone 1 (600 MWh) than in zone 2 (200 MWh)
- There is a transmission line between the two zones & we are ignoring losses
- Assume each generator is serving their local demand
- Assume each generator, G1 and G2, has sufficient capacity to serve the total demand (800 MWh)

# LMP Example (unconstrained)



- If the transfer of energy between the two zones is unconstrained
  - G2 would serve the local 200 MWh of demand and the 600 MWh of demand in zone 1
  - There would be a transfer of 600 MWh from zone 2 to zone 1
- The LMP (i.e., cost to serve the next increment of demand) at both zone 1 and zone 2 would be \$20/MWh
- G1 would pay \$20/MWh for the replacement energy from G2, saving \$15/MWh
- G2 would be paid \$20/MWh for the additional 600 MWh of energy produced to serve zone 1's demand

# LMP Example (constrained)

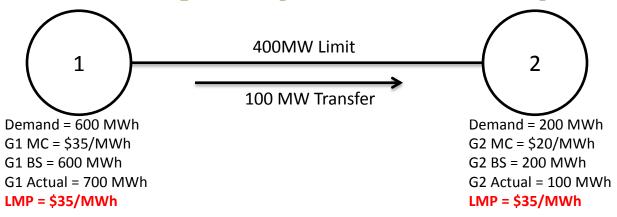


- If the transfer of energy between the two zones was limited to 400 MW
  - G2 would serve the local 200 MWh of demand, but could only transfer 400 MWh to zone
     1 due to the constraint
  - G1 would have to service the remaining 200 MWh of demand in zone 1
  - The marginal cost of energy (LMP) in zone 2 would be \$20/MWh
  - The marginal cost of energy (LMP) in zone 1 would be \$35/MWh
- G1 would pay \$35/MWh for the 400 MWh energy from G2
- G2 would be paid \$20/MWh for the additional 400 MWh of energy produced to serve zone 1's demand

71

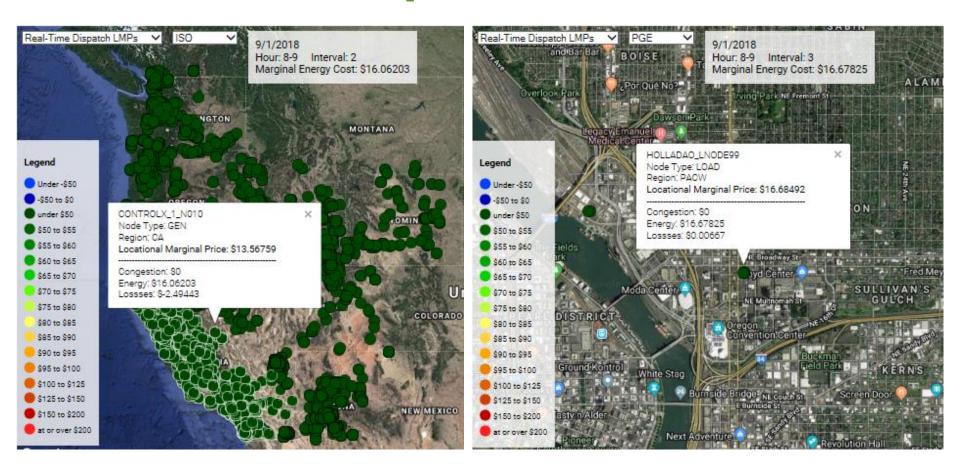
- EIM would collect from G1 \$14,000 (\$35 x 400)
- EIM would pay G2 \$8,000 (\$20 x 400)
- EIM collected excess revenue of \$6000 (\$14,000 \$8,0000) this excess revenue is called "congestion revenue."

## LMP Example (G2 Derate)



- What if G2 could only generate 100 MWh due to a real-time derate?
  - G1 would need to serve the last 100 MWh or load in zone 2
  - The marginal cost of energy (LMP) in zone 2 would be \$35/MWh
  - The marginal cost of energy (LMP) in zone 1 would be \$35/MWh
- G2 would pay \$35/MWh for the 100 MWh energy from G1
- G1 would be paid \$35/MWh for the additional 100 MWh of energy produced to serve zone 2's demand
- EIM would pay G1 \$3,500 (\$35 x 100)
- EIM would collect from G2 \$3,500 (\$35 x 100)
- EIM is revenue neutral (\$3,500 \$3,500) No Congestion Revenue

# **LMP Price Map**



http://www.caiso.com/PriceMap/Pages/default.aspx