

Available Transfer Capability (ATC) Training

November 12, 2019

Pre-decisional, for discussion purposes only

BONNEVILLE POWER

Agenda

Time	Торіс	Presenters
9:30-9:40	Welcome and safety moment	
9:40-10:20	Long-Term ATC Methodology &	Abbey Nulph &
	Short-Term ATC Methodology Documents	Margaret Olczak
10:20-11:00	ATC Power-Flow Studies	Lacey Barnett &
		Kevin Johnson
11:00-11:15	Break	
	Long-Term Request Processing	
11:15-12:00	PTDF processes & <i>de minimis</i>	Tasha Bryan
12:00-1:00	Lunch	
1:00-1:20	CTP processes	Abbey Nulph
1:20-1:30	NT Dialogue	Toni Williams
1:30-2:15	Short-Term Request Processing	Mike Steigerwald

A

D

ATC Formulas

The firm ATC formula is:

 $ATC_F = TTC - ETC_F - CBM - TRM + Postbacks_F + Counterflows_F$

The non-firm ATC formula is:

 $ATC_{NF} = TTC - ETC_{F} - ETC_{NF} - CBM_{S} - TRM_{U} + Postbacks_{NF} + Counterflows_{NF}$

Where:

ATC is the firm Available Transfer Capability TTC is the Total Transfer Capability ETC is the sum of existing firm commitments

CBM is the Capacity Benefit Margin

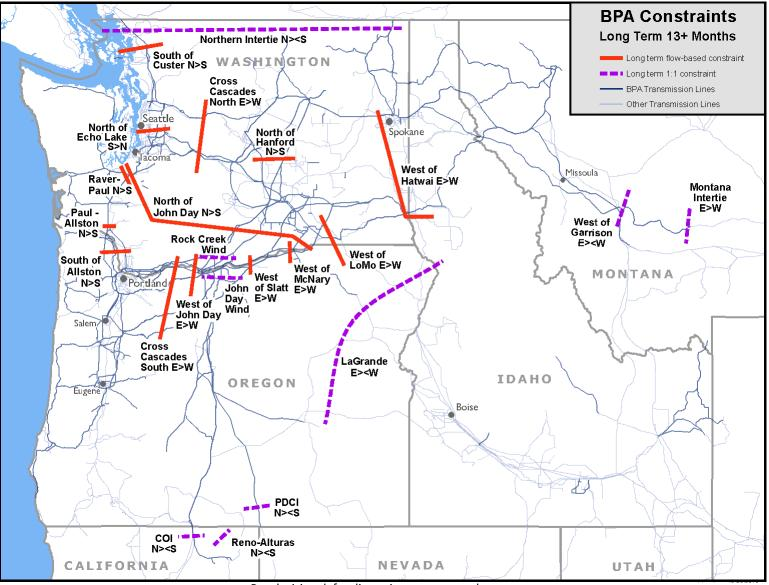
TRM is the Transmission Reliability Margin

TRM_U is the Transmission Reliability Margin that has not been released for sale as non-firm capacity
 Postbacks are changes to firm Available Transfer Capability due to a change in the use of
 Transmission Service for that period, as defined in Business Practices.

Counterflows are adjustments to firm Available Transfer Capability as determined by the Transmission Service Provider and specified in their ATCID.

F subscript refers to Firm; NF subscript refers to Non-Firm; S subscript refers to Scheduled

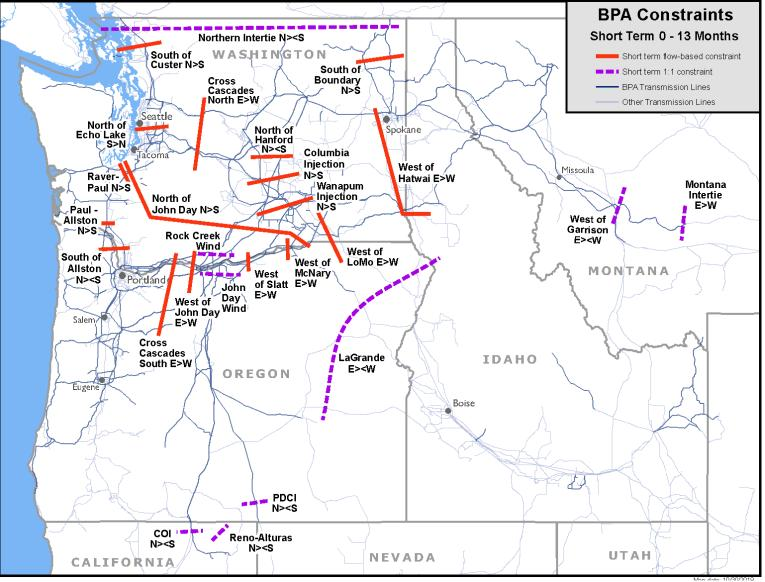
ATC Long Term Constraints



D

Pre-decisional, for discussion purposes only

ATC Short Term Constraints



D

0

Pre-decisional, for discussion purposes only

Calculating ETC in the All Time Horizons

- 1. BPA uses a 1:1 methodology to calculate ETC on several constraints, in which each 1 MW of transmission service granted is deemed to have a 1 MW impact to ETC
- 2. BPA uses a flow-based methodology to calculate ETC across all other constraints
 - a. This methodology sums base ETC and interim ETC to calculate a total ETC for each constraint
 - b. Base ETC is derived from a power flow study
 - c. Power Transfer Distribution Factors (PTDFs) are used to calculate interim ETC

(Source/POR PTDF – Sink/POD PTDF) * MW = Interim ETC Impact



Long-Term ATC Methodology

Impacting the Planning Time Horizon (beyond 13 months) Abbey Nulph

Pre-decisional, for discussion purposes only

Resources for BPA's LT ATC Methodology

1. ATC Methodologies for the Planning Time Period

N N E V I

- a. §4: Describes methodology for the 1:1 constraints
- b. §5: Describes methodology for flow-based constraints
- c. §6-7: Describes TSR evaluation for the flow-based constraints
- 2. <u>De Minimis Impact Dead-Band for Network Flowgates</u>
 - a. §2 describes the two tests applied to Transmission Service Requests (TSRs) of greater than one year
 - b. §3-4 describe additional tests for small generators and Network Integration Transmission Service (NT) Designated Network Resources (DNRs)

Resources for BPA's LT ATC Methodology cont.

3. These documents can be found on BPA's <u>ATC Methodology page</u>

o w

- a. Provide details of BPA's ATC Methodologies and TSR evaluation processes for the Planning time horizon (beyond 13 months)
- b. Are updated, as needed, using the same process applied to BPA Business Practice updates
- 4. <u>Memorandum of Agreement for the Management of Network</u> <u>Integration Transmission Service for Delivery of Federal Power to</u> <u>Network Customer Loads</u>
 - a. Referred to as the NT MOA

ONNEVILLE.

- b. Documents procedures used to model Federal Power delivery to NT Customer loads in ATC calculations
- c. This agreement between BPA Power Services and BPA Transmission Services is also available on the ATC Methodology page

Resources for BPA's LT ATC Methodology cont.

- 5. Additional information is posted on BPA's <u>Transmission Availability page</u>
 - a. ATC values and Conditional Firm Inventory are posted in a single spreadsheet
 - b. LT Pending Queue, with PTDF-impacts of each TSR
 - c. LT PTDF Calculator, which allows you to perform impact calculations for any combination of Source/POR, Sink/POD, and MW demand

POWER

ONNEVIL/LE

- 1. The TTC for each constraint comes from studies performed by BPA's Transmission Planning group
- 2. Several studies are performed to establish the reliability limit
- 3. BPA studies each constraint and allocates TTC among owners of the constraint
- Topology changes from new or retired facilities as well as updated load forecast assumptions are incorporated into the TTC studies
- 5. Long-Term sales are made using the all lines in service TTC, unless Planning has determined that TTC has been significantly reduced for specific months to accommodate long term outages or upgrades
- 6. These values do not change frequently

Calculating ATC for the Planning Time Horizon

OWER

1. Firm reservations are used to calculate ETC

ONNEVIL

- 2. BPA does not use CBM, TRM, Counterflows or Postbacks in the Planning Time Horizon (beyond 13 months)
- 3. BPA does not calculate a non-firm ATC in the Planning Time Horizon



Short-Term ATC Methodology

Impacting the NERC Time Horizon (0-13 months) Margaret Olczak

Pre-decisional, for discussion purposes only

Resources for BPA's ST ATC Methodology

ER

- 1. ST ATC methodology is documented in BPA's ATC Implementation Document (ATCID)
 - a. The ATCID can be found on BPA's <u>ATC Methodology page</u>

o w

ONNEVILLE.

- 2. Transmission Reliability Margin (TRM) methodology is documented in BPA's TRM Implementation Document (TRMID)
 - a. The TRMID can also be found on BPA's <u>ATC Methodology page</u>
- 3. The ATCID and TRMID provide more in-depth information on BPA's TRM and ATC methodologies
- 4. BPA posts its ST ATC data, as well as other links related to doing business with BPA, to BPA's <u>OASIS site</u>.

Calculating TTC for the NERC Time Horizon

e o w

1. The TTC for each constraint comes from studies performed by BPA's Transmission Operations group

ER

2. Several TTC studies are performed

ONNEVIL/LE

- a. Seasonal TTC studies for each season, which assume all lines will be in service
- b. Outage-informed TTC studies for roughly the 0 to two week time horizon
- 3. BPA studies each constraint and allocates TTC among owners of the constraint
 - a. BPA's share of each constraint is used in the ATC calculation as well as posted to OASIS.
 - b. BPA share is located on OASIS \rightarrow Sys. Data
 - c. Total Path Rating is located in a number of places on OASIS but the best to view is OASIS \rightarrow BPAT Home Page \rightarrow Outage folder \rightarrow Outage Summary or Hourly TTC's (best place to go for next day or real time)

Calculating TTC for the NERC Time Horizon(cont.)

ER

- 4. The hourly TTC value is used in the TTC calculation for each hour
 - a. Hourly TTC calculated for each day becomes the Daily TTC

o w

P

b. Daily TTC becomes the Monthly TTC

N N E V I L

5. TTC is calculated in accordance with MOD-029-2a and all other applicable reliability requirements

O W E R

1. Firm reservations are used to calculate ETC

O N N E V I L

- 2. BPA makes ETC adjustments across its paths if needed for encumbrances or releases not captured in the powerflow and PTDF accounting
- 3. BPA does not use CBM, Counterflows or Postbacks in ATC firm
- 4. TRM is applied to Northern Intertie N>S, Northern Intertie S>N and West of Garrison E>W

ATC Non-Firm (Beyond Real-Time Horizon)

POWER

- 1. Firm and non-firm reservations are used to calculate ETC
- 2. Same ETC adjustments as for ATC Firm

O N N E V I L L E

- 3. Counterflow schedules are included except for Dynamic, Pseudo and Capacity tag types
- 4. TRM_{U} is applied to Northern Intertie (both directions)
- 5. BPA does not use CBM or Postbacks

ATC Non-Firm (Real-Time Horizon)

- 1. Real-time horizon begins at 22:00 the day prior to the delivery day
- 2. BPA sums firm schedules, non-firm schedules and unscheduled non-firm reservations to calculate ETC

POWER

3. BPA does not use CBM

ONNEVILLE

- 4. Counterflow schedules are included except for Dynamic, Pseudo and Capacity tag types
- 5. Postbacks are used on COI N>S to account for any unused share of non-firm capacity available to BPA from capacity ownership agreements, to prevent curtailments
- 6. TRM is applied to Northern Intertie (both directions)



ATC Power Flow Studies

Flow-Based ETC Calculations

Lacey Barnett & Kevin Johnson

Pre-decisional, for discussion purposes only

Base ETC for Flow-Based Constraints

o w

- Base ETC is calculated from power flow studies
 - a. These studies utilize the seasonal WECC base cases to calculate the flows of BPA's commitments across each flow-based constraint
 - b. BPA only includes long-term firm reservations in the base ETC studies
 - c. Counterflows are accounted for in power flow studies
- The seasonal base cases include various assumptions
 - a. System topology
 - b. Loads

NNEVIL

c. Generation patterns

POWER

ONNEVILLE.

- Winter and Summer heavy load cases are utilized to calculate base ETC across almost all flow-based constraints
- For the Spring case, the Long Term uses a Spring light load case and the Short Term uses a Spring heavy load case
- West of Hatwai is the exception to using seasonal values:
 - The Long Term uses the Spring light load case as most limiting
 - The Short Term is currently utilizing a Winter light load case to calculate base ETC since it is new to the analysis
- The seasonal cases are then stressed under different scenarios to determine ETC

Season	Load Profile	Wind	Canadian Entitlement Return	Stressed Zones		
Winter (January)	Peak	On On/Off <mark>ST</mark>	On	Upper Columbia Lower Snake Lower Columbia		
Spring (May)	Off-Peak Peak <mark>ST</mark>	On/Off	On	Upper Columbia ST Lower Snake Lower Columbia		
Summer (August)	Peak	On/Off	Off	Upper Columbia Lower Snake Lower Columbia		
Short Term Winter (January)	Off-Peak	Default	On	Eastern Federal Hydro		

The lowest ETC value from the scenarios for each season is used as the base ETC across each flow-based constraint.

The difference between seasonal min and max ETCs is held out as a commercial uncertainty margin. For short term, the margin is released as non-firm capacity at 4 months out.

Three seasonal values are used to calculate monthly values:

- Winter case feeds November, December, January, February
- Spring case feeds April, May and June
- Summer case feeds July, August
- March is an average of Winter and Spring cases
- October is an average of Winter and Summer cases
- September is 75% of Summer case and 25% of Winter case

Currently, the ETC values from the January light load case are used as base ETC across West of Hatwai for the entire 0 to 13 month NERC horizon

Long Term Only ----

N N E V I L

For every flow-based constraint:

- Each season calculated separately
- Minimum ETC for 5 and 10 year cases interpolated to calculate ETC for 2 years out
- Growth factor calculated, may be positive or negative



Long Term TSR Processing

PTDF Evaluation of Transmission Service Requests

Tasha Bryan

Pre-decisional, for discussion purposes only

Long Term TSR Processing

- Customer submits TSR in OASIS at least 60 days prior to Service Commencement Date
- Required fields:
 - Source/POR
 - Sink/POD
 - Request Type
 - NT Original and Renewal
 - PTP Original, Renewal, Transfer, Deferral, Redirect
 - Start/Stop
 - Must be at least 1 year in duration and start at the beginning of a month
 - MW Requested
 - Service
 - LTF-Yearly NT
 - LTF Yearly PTP
 - Sale Ref: Last 5 digits of transmission contract

e o w

ONNEVIL/E

- Once a long term TSR is QUEUED, Reservation Desk will validate the TSR to ensure there are no errors and that the service may be requested
 - If there are validation issues, the TSR status will be updated to INVALID
- Upon validation, the TSR status will be updated to RECEIVED
 - If there are fees or supplementary paperwork needed, customer will be notified by their AE at this time

Long Term TSR Processing

- If the customer does not pay required fees or return supplementary paperwork, the TSR will be DECLINED
- If all requirements are met, the TSR status will be updated to STUDY
 - STUDY status in OASIS is used to describe TSRs that have submitted a completed application, but are not ready for a final state such as a CONFIRMED or removal from the queue due to not meeting contractual obligations

Long Term TSR Processing

- Reservation Desk will perform an ATC analysis of the TSR (described in later slides)
- The planning team and Account Executives are notified of the result
 - If the TSR is not awardable from an ATC perspective, our planning group reviews from an engineering perspective to see if it can be awarded
 - TSRs that are not awarded service may end up participating in a Cluster or Individual study
 - TSRs in the queue are reviewed periodically to see if ability to offer has changed

BONNEVILLE

• If the TSR is awardable from an ATC perspective, it will be further reviewed by planning to see if service may be authorized

POWER

- If service may be offered, the Reservation
 Desk creates the authorization to create the contract
- Upon contract draft, BPA performs an internal contract review

Long Term TSR Processing

- Once the contract is tendered, the customer has 15 days to execute the contract
 - Lack of execution will result in a TSR status change to DECLINED
 - Upon execution, the TSR status will be updated to CONFIRMED

Example Calculation for ATC Analysis

- PTDF method assesses impacts on the flow-based constraints simultaneously and is a representation of how power would flow
- The impact values will be less than the demand requested due to the nature of the calculation
- Impact Results:
 - Positive impact values require ATC
 - Negative or *de minimis* impact values do not require ATC
- Below is an example of a 100MW transaction from USCNDNBDRCNTGS to JOHNDAYINTI500
- This transaction would need ATC on several flow-based constraints as well as 100MW from Northern Intertie N>S

.	τ	SOA_NS T	CCN_EW T	WL_EW T	CCS_EW T	NOH_NS T	NJD_NS T	PA_NS T	RP_NS ₹	WOM_EW T	wos_ew T	WJD_EW T	SOC_NS T	NOEL_SN T
POR	CUSTER W_500.00	0.0531	-0.8131	0	-0.0497	-0.0479	-0.0126	0.0419	0.035	-0.0099	-0.007	-0.0166	0.844	-0.4322
POD	JOHN DAY_500.00	-0.1742	-0.1755	-0.0794	0.1522	-0.6011	-0.7954	-0.1424	-0.1103	-0.1727	-0.1964	0.3516	0.0011	0.0349
Path PUF		0.2273	-0.6376	0.0794	-0.2019	0.5532	0.7828	0.1843	0.1453	0.1628	0.1894	-0.3682	0.8429	-0.4671
Impact		22.73	-63.76	7.94	-20.19	55.32	78.28	18.43	14.53	16.28	18.94	-36.82	84.29	-46.71
Impact Used		23	0	8	0	55	78	18	15	16	19	0	84	0

Long Term Queue and ATC

p o w

ONNEVILLE

• The long term queue calculates the ATC needs for each TSR

ER

- The starting ATC inventory on all constraints is applied top down and encumbered for each TSR
- This means that a TSR at the bottom of the queue is evaluated using the starting ATC less any higher pending request needs

De Minimis Tests for Long Term TSRs

- Two tests are applied to each Point to Point (PTP) longterm Transmission Service Request (TSR) to determine *de minimis* impact to the flow-based constraints.
- If the TSR passes either test, then the TSR will be deemed to have a *de minimis* impact on that flow-based constraint
 - (Test 1) The positive net impact is less than or equal to 10 MW and less than or equal to 10 percent of the requested demand. Analysis is based on four decimal places.
 - (Test 2) The positive net impact is less than or equal to 10 MW and the original impact divided by the new impact is greater than or equal to 80 percent.

Long Term *De Minimis* Test Example

					asses de minimi ATC is required	s test 1,					
PTDF #:	40519	40111			41111	40111					
Flowgate		Child Sink: BIGEDDY500CELO		/	Parent Source: NWMRKTHUB	Parent Sink: BIGEDDY500C ELO		Parent Impact	Net Impact	Test 2 Ratio	
Flowgate	Source	Sink 💌	Source - Sink 🔻	ChildImpa ctV 🔻	ParentSource 🔻	ParentSink 💌	Source - Sinl 🔻	ParentImpactW	NetImpact 💌	ImpactRat 💌	
CROSS CASCADES NORTH E>W	-0.1162	-0.1866	0.0704	7.0400	-0.0438	-0.1866	ட<mark>ு</mark> 0.1428	14.2800	0.0000	0.0000	
CROSS CASCADES SOUTH E>W	0.0669	0.1701	-0.1032	0.0000	0.0440	0.1701	-0.1261	0.0000	0.0000	0.0000	
NORTH OF HANFORD N>S	-0.4462	-0.5899	0.1437	14.3700	0.0246	-0.5899	0.6145	61.4500	0.0000	0.0000	De minimis test two
NORTH OF JOHN DAY N>S	-0.0749	-0.7895	0.7146	71.4600	-0.0413	-0.7895	0.7482	74.8200	0.0000	0.0000	applied to long term
PAUL TO ALLSTON N>S	-0.0662	-0.1522	0.0860	8.6000	-0.0369	-0.1522	0.1153	11.5300	0.0000		
RAVER TO PAUL N>S	-0.0517	-0.1181	0.0664	6.6400	-0.0277	-0.1181	0.0904	9.0400	0.0000	0.0000	< =10MW and the pa
SOUTH OF ALLSTON N>S	-0.0810	-0.1863	0.1053	10.5300	-0.0453	-0.1863	0.1410	14.1000	0,000	0.0000	impact/child impact
WEST OF JOHN DAY E>W	0.0611	-0.5240	0.5851	58.5100	-0.0006	-0.5240	0.5234	52.3400	6.1700	0.8945	0.80
WEST OF SLATT E>W	0.0278	-0.1618	0.1896	18.9600	0.0038	-0.1618	0.1656	16.5600	2.4000	0.8734	A COLUMN TO A C
WEST OF LOWER MONUMENTAL E>W	0.4303	-0.0777	0.5080	50.8000	-0.0516	-0.0777	0.0261	2.6100	50.8000	0.0000	
SOUTH OF CUSTER N>S	0.0340			3.3800	0.0042		-0.0044				
NORTH OF ECHO LAKE S>N	0.0043			0.0000	0.0204		-0.0092				
WEST OF MCNARY E>W	0.1068	-0.1572	0.2640	26.4000	0.0194	-0.1572	0.1766	17.6600	8.7400	0.6689	
	Parent or Child	d Impact: 0.######		Indicates that in	mpact passed D	e Minimis test 1		rent that passes of does not credit th			
	Ne	t Impact: 0.#####		Indicates that in	mpact passed D	e Minimis test 2		of the child			

11/14 De Minimis WebEx Information

- BPA will host a supplemental webinar to continue capturing and record customer feedback regarding the *de minimis* process.
 - Date: Thursday, November 14, 2019
 - Time: 10:05 A.M. 11:00 A.M. PDT
 - Location: WebEx Only

O N N E V I L

- Phone: 1-415-527-5035
- Access code: 907 878 865
- Password: hV7eGBM4
- WebEx Address to join meeting: <u>https://doe.webex.com/webappng/sites/doe/meeting/info/14214684</u> <u>7059762784?MTID=mab4da7e4f731616919af177b1f486318</u>



Commercial Assessment Technical Panel (CTP)

Commercial Assessment Technical Evaluation of Transmission Service Requests

Abbey Nulph

Commercial Assessment Technical Panel

POW

- PTDF assessment of Source/Sink/Demand is not always a reflection of how a TSR will impact the system
- Panel of experts review each request to determine how impacts should be determined
 - Queue priority is honored
 - Study-based impacts must still have sufficient ATC or CF inventory to be accepted
- Described in:

ONNEVILLE.

- §7.2 in <u>Available Transfer Capability (ATC) Methodologies</u> for the Planning Time Period, Version 16
- B.1.a. in <u>Long-Term Firm Queue: Evaluation of Requests</u> and Offer of Service, Version 17



Network Integration Transmission Service (NT) Planning Dialogue

Evaluation of NT Forecasts

Toni Williams

NT Dialogue

- The NT Dialogue is an annual planning process where:
 - BPA and NT customers evaluate a 10 year period of load and non-Federal resource (resource) forecast data.
 - NT customers notify BPA of their resource forecast selection
 - New resources.
 - Modification to an existing reserved resource.
- BPA evaluates system capability before making a determination to accept, some or all, of the customer's NT resource forecast.
 - For accepted resource forecast amounts, BPA will reserve transmission up to the accepted resource forecasted amount.
 - For non-accepted resource forecast amounts, BPA will work with NT customers on other options for service.



Short Term TSR Processing

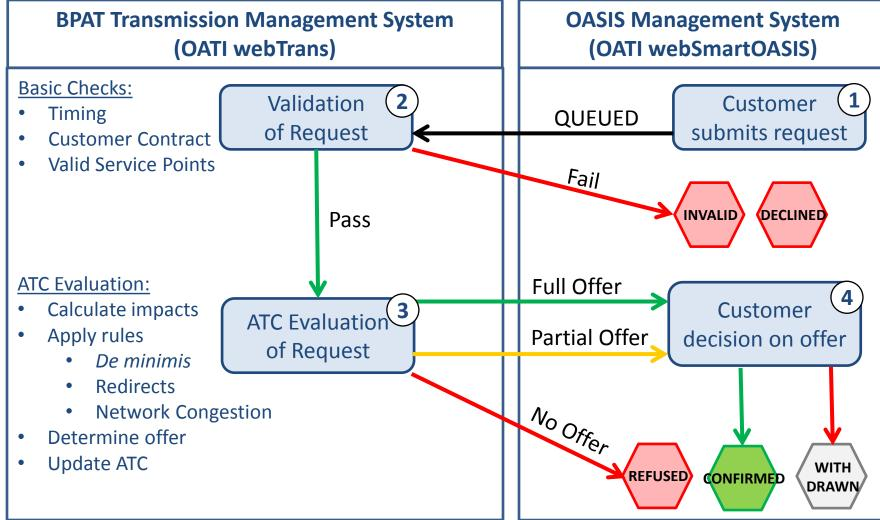
PTDF Evaluation of Transmission Service Requests

Mike Steigerwald

Short-term TSR Processing Overview

- There is a single TSR queue for requests of all short-term products (firm, non-firm, PTP, NT, 1:1, flow-based, Original, Redirects, Resales, etc.).
 - NT short-term requests currently use PTP-like TSR's, so this process is equally applicable.
- Requests are processed in queue order, except those subject to the Simultaneous Submission Windows policy (discussed later).
- Processing of the queue is fully automated.
 - Manual intervention only occurs in the event of system errors.
 - Long-term requests also enter the same queue, but remain in a QUEUED status until acted upon manually by the Reservation Desk.
- The overall process is administered by industry-compliant software from vendor OATI.

Short-term TSR Process Basic Flow



Timing: When can requests be made?

Short-term Service	Market Window Open	Market Window Closes
Monthly Firm PTP and NT	Midnight 365 days prior to start of service	20 minutes prior to the start of service
Weekly Firm PTP and NT	Midnight 14 days prior	20 minutes
Daily Firm PTP and NT	Midnight 7 days prior	20 minutes
Hourly Firm PTP and NT	9:00am of the WECC pre-schedule day	20 minutes*
Monthly Non-firm PTP and NT	Midnight 60 days prior	20 minutes
Weekly Non-firm PTP and NT	Midnight 14 days prior	20 minutes
Daily Non-firm PTP and NT	Midnight 2 days prior	20 minutes
Hourly Non-firm NT and PTP, Non-firm Secondary Hourly PTP	10:00am of the WECC pre-schedule day	End of the operating hour

- *On 01/01/20, this will change to 20 minutes prior to the start of the operating day per the terms of the TC-20 Settlement (i.e., at 2340 the day before flow).
- The non-firm PTP timing is governed by the OATT.
- See BPAT Business Practice "Requesting Transmission Service" Section F2.

BONNEVIL

Timing: When must a request be acted upon?

Class	Increment	Queued Prior to Start	TP Evaluation	Customer Response
		< 1 hour	Best Effort	5 min
Firm / Non-firm	Hourly	1 to 24 hours	30 min	5 min
		> 24 hours	30 min	30 min
Non-firm	Daily	Any	30 min	2 hours
Firm	Daily	< 24 hours	Best Effort	2 hours
Firm	Daily	> 24 hours	< 30 days	24 hours
Non-firm	Weekly	Any	4 hours	24 hours
	Weekly	< 86 hours	30 days	2 hours
Firm		86 to 110 hours	30 days	24 hours
		> 110 hours	< 30 days	48 hours
Non-firm	Monthly	Any	2 days	24 hours
		< 86 hours	30 days	2 hours
Firm		86 to 110 hours	30 days	24 hours
Firm	Monthly	110 to 158 hours	30 days	48 hours
		> 158 hours	> 30 days	4 days

- These timelines are governed by NAESB WEQ-001 Table 4-2.
- At minimum, BPAT must evaluate within 30 min. Current median evaluation time is 37 seconds.
- See BPAT Business Practice "Requesting Transmission Service" Section F3.

Short-term ATC Evaluation Overview

- Evaluation is made for all constraints.
- Impacts on flow-based constraints are calculated using PTDFs that account for updated loads, generation, and outages.
- PTDFs are updated in webTrans hourly as of 9/24/19.
- Short-term ATC evaluation is made using PTDFs for POR/POD.
 Long-term ATC evaluation is made using Source/Sink.
- Evaluations are made in queue order considering the impacts of all prior queued requests and reservations (including long term):
 - Prior requests that are still "pending" are deducted from ATC when evaluating later queued requests.
- Resales are not evaluated for ATC since they do not involve awarding new ATC from the Transmission Provider.
- The final result of the ATC Evaluation is the composite result of the individual evaluation for each constraint.

Short-term ATC Evaluation Process

- 1. Calculate the impact of the TSR for each constraint.
- 2. Apply *De minimis* rules to further assess the impact of a TSR on each flow-based constraint.
- 3. Perform an additional impact analysis on Redirects as applicable.
- 4. Determine the ATC evaluation result for each constraint.
 - Based on ATC

OR

- Based on whether a Network Congestion (Stop Sales) event has been declared.
- 5. Aggregate the individual results into a final result.
- 6. Determine offer that can be made to the customer.

Which Services undergo an ATC Evaluation?

Short-term Service	1:1 ATC Check	Flow-based ATC Check
Monthly Firm PTP and NT	Yes	Yes
Weekly Firm PTP and NT	Yes	Yes
Daily Firm PTP and NT	Yes	Yes
Hourly Firm PTP and NT	Yes	Yes*
Monthly Non-firm PTP and NT	Yes	Yes
Weekly Non-firm PTP and NT	Yes	Yes
Daily Non-firm PTP and NT	Yes	Yes
Hourly Non-firm NT and PTP, Non- firm Secondary Hourly PTP	Yes	No**

- * The ATC check for flow-based constraints was enabled for Hourly Firm on 07/01/19 per the terms of the TC-20 Settlement.
- ** The only short-term services that do not undergo an ATC evaluation are the Hourly Non-firm products (PTP, NT, and Secondary Hourly PTP Redirects). This topic will be discussed in a future tariff proceeding.
- Where enabled, the ATC evaluation is performed the same for all short-term products.

Calculate ATC Impacts of a TSR Request

- This calculation is the same for Original and Redirect requests.
- The impact of a given TSR is calculated <u>for each flow-based constraint</u> using the following formula:

MW Impact = (POR_{PTDF} – POD_{PTDF}) * Requested Demand

Examples of a 100MW TSR on South of Allston

POR	POR		POD		Impact (мw)
Name	PTDF	Name	PTDF	(POR _{PTDF} -POD _{PTDF})	(Factor*MW)
BC.US.Border	.0528	JohnDay	-0.1748	.2276	22.76
LaGrande	-0.1483	MIDCRemote	-0.0203	-0.128	-12.8
BPAPower	-0.0603	Franklin	-0.1317	.0714	7.14
BC.US.Border	.0528	BigEddy	-0.1867	.2395	23.95
BC.US.Border	.0528	Clark	-0.3654	.4182	41.82

For Discussion Purposes Only

BONNEVIL

ATC Evaluation Criteria and De minimis

- This ATC evaluation is done for both Original and Redirect requests.
- Redirects are evaluated at this point without regard for parent impacts.

Request Type	If the calculated Impact on a given flow- based constraint is:	Then the ATC Evaluation Result for that constraint is:
Original & Redirect	Negative (provides counterflow)	Pass (regardless of ATC)
Original & Redirect	Zero (no impact)	Pass (regardless of ATC)
Original & Redirect	Positive but <i>De minimis</i> (Impact <= 10MW AND Factor <= 10%	Pass (Treat impact as zero)
Original	Significant Impact (i.e., pot Do minimic)	Check against ATC
Redirect	Significant Impact (i.e., not <i>De minimis)</i> (Impact > 10MW OR Factor > 10%)	Perform net impact analysis

Takeaways:

ONNEVIL

- The *De minimis* test is applied to Original and Redirect requests alike as part of the ATC evaluation at this point.
- The additional net impact analysis is <u>only</u> performed on Redirects and <u>only</u> if the calculated impact is not *De minimis*.

ATC Evaluation and *De minimis* Examples

 Consider the following TSR impacts for a flow-based constraint with limited capacity (ATC <= zero or a Network Congestion event has been declared).

Request Type	Impact	Impact Factor	Criteria	ATC Result
Original	0MW	0%	No impact, so checking ATC is not needed.	Pass
Redirect	-12MW	120	Counterflow, so checking ATC is not needed.	Pass
Original	10MW	.10	<i>De minimis</i> (<= 10MW AND <= 10%). Zero impact.	Pass
Redirect	7MW	.0714	De minimis on its own merits. Zero impact.	Pass
Original	8MW	.2276	Significant (< 10MW but > 10%). No offer.	Fail
Redirect	51MW	.0850	Significant (< 10% but > 10MW). A net impact analysis needed before an ATC result is returned.	TBD

Takeaways:

BONNEVIL

- The *De minimis* test is applied equally to Original and Redirect requests at this point.
- Even though a Redirect may have a significant impact on a flow-based constraint, the ATC result is not an automatic failure. An additional net impact analysis is performed to determine the impact of the Redirect in relation to that of the parent.

Calculate the Net Impact of a Redirect

- Net impact is the incremental impact that a Redirect has on a flow-based constraint over and above the impact the parent has on the same constraint.
- This step is only needed if the impact of a Redirect is <u>not</u> De minimis.

Net (Incremental) Impact = Redirect Impact – Parent Impact

Redirect		Parent		Net Impact	Comment
POR/POD	Impact	POR/POD	Impact	(MW)	Comment
LaGrande / MIDCRemote	-12.0	BC.US.Border / JohnDay	22.76	-34.76	Redirect provides constraint relief.
BC.US.Border / JohnDay	22.76	BPAPower / Franklin	7.14 (0)	22.76	<i>De minimis</i> parent counted as zero.
BC.US.Border / Clark	41.82	BC.US.Border / JohnDay	22.76	19.06	Redirect requires a lot of new ATC.
BC.US.Border / BigEddy	23.95	BC.US.Border / JohnDay	22.76	1.19	Redirect requires a bit of new ATC.

For Discussion Purposes Only

O N N E V I L

Net Impact of a Redirect Evaluation Criteria

 This secondary ATC evaluation of the Redirect is applied to the net (incremental) impact as follows.

If the calculated net impact of a Redirect on a given flow-based constraint is:	Then the ATC Evaluation Result is:
Negative (Redirect provides relief)	Pass (regardless of ATC)
Zero (Redirect and parent impacts are the same)	Pass (regardless of ATC)
Positive* (Redirect needs new ATC)	Check against ATC

*Note that there is no *De minimis* test considered in the evaluation of the net impact of a short-term Redirect. <u>Any</u> positive incremental impact will undergo an ATC check.

It is this specific criteria that differs in the ATC evaluation of Redirects between the short-term and long-term. A separate *De minimis* test is applied to long-term Redirects that is not applied to short-term Redirects.

Net Impact of a Redirect Evaluation Examples

Consider the following net impacts of a Redirect for a <u>flow-based constraint with</u> <u>limited capacity</u> (ATC <= zero or a Network Congestion event has been declared).

Redirect	irect Parent		Net Impact	ATC	
POR/POD	Impact	POR/POD	Impact	(MW)	Result
LaGrande / MIDCRemote	-12.0	BC.US.Border / JohnDay	22.76	-34.76	Pass
BC.US.Border / Clark	41.82	BC.US.Border / JohnDay	22.76	19.06	Fail
BC.US.Border / JohnDay	22.76	BC.US.Border / BigEddy	23.95	-1.19	Pass
BC.US.Border / BigEddy	23.95	BC.US.Border / JohnDay	22.76	1.19	Fail*

*There is no *De minimis* test applied to the <u>net</u> impact of a <u>short-term</u> Redirect. Even a very small positive net impact will fail the ATC evaluation on a flow-based constraint. This particular example would pass under the long-term *De minimis* rules. 55

For Discussion Purposes Only

Considerations for *De minimis* in Short-term ATC

- The difference between how *De minimis* is used in the shortterm and long-term is related to how it is applied to the net (incremental) impacts of Redirects.
- The net impact analysis only applies to flow-based systems.
- The approach to the net impact analysis for short-term Redirects has been in effect and is unchanged since first introduced in BPAT webTrans (10+ years ago).
- This policy applies equally to all short-term Firm products.
- BPAT's approach to *De minimis* for short-term Redirects is consistent with other transmission providers:
 - *De minimis* rules are applied to the Redirect itself.
 - *De minimis* rules are <u>not</u> applied to the incremental (net) impact analysis.

Summary of Short & Long-term ATC Evaluation

Request Type (Original,	Individual or Net Impact	If the calculated impact on a flow-based constraint with limited capacity is:	Then the ATC evaluation result is:	Then the ATC evaluation result is:
Redirect)	mpace		Short-term	Long-term
Both	Individual	Less than or equal to zero (provides counterflow)	Pass	Same
Both	Individual	Positive but <i>De minimis</i> (Impact <= 10MW AND Impact Factor <= 10%	Pass	Same
Original	Individual	Positive and Significant (not De minimis)	Check ATC	Same
Redirect	Individual	Positive and Significant (not <i>De minimis</i>)	Calculate net impact	Same
Redirect	Net	Less than or equal to zero (Redirect does not need <u>any</u> more than the parent)	Pass	Same
Redirect	Net	Positive and Significant (not <i>De minimis)</i> (Redirect needs considerably more than the parent)	Fail	Same
Redirect	Net	Positive but <i>De minimis*</i> (Redirect needs marginally more than the parent)	Fail	Pass

- * A *De minimis* test is only applied to the net impact of <u>long</u>-term Redirects (not short-term).
- The net impact of a long-term Redirect is considered *De minimis* if:
 - The net impact <= 10MW AND
 - (Parent MW / Redirect MW) >= 0.80

For Discussion Purposes Only

Network Congestion Validation

- Purpose: Mitigate forecasted or actual congestion on a flow-based constraint by denying new short-term requests (including Redirects) that impact that constraint.
- Implemented via an OATI validation called Transmission Loading Relief (TLR) Avoidance.
- Uses the same TSR impact calculation and *De minimis* rules as the shortterm ATC evaluation discussed.
- Can be triggered independently for firm and/or non-firm.
- When triggered, applies to all short-term products of that class.
 - Non-firm TLR events <u>will</u> impact Hourly Non-firm and Non-firm Secondary Hourly requests (which do not undergo the normal ATC evaluation).
- When triggered, posted ATC for that constraint will be set to zero on OASIS.
- TLR events are posted on OASIS. Customers can sign up for OASIS alarms or WECCNet messages.
- See BPAT Business Practice "Requesting Transmission Service" Section J.

Simultaneous Submission Windows (SSW)

- Purpose: How BPA processes any <u>short-term firm</u> request that is queued within the first 5 minutes of a market opening for that product.
- Short-term requests are processed in queue order, except those subject to SSW. Instead of queue order, SSW requests are ordered by:
 - 1) Duration (longer duration has priority over shorter duration)
 - 2) Pre-confirmation Status (Pre-confirmed requests have priority over not Pre-confirmed)
 - 3) Random Lottery by customer
- SSW influences only the order in which short-term requests undergo the ATC evaluation. The ATC evaluation itself is the same as non-SSW requests.
- See section 13.2 (iii) of the BPA OATT and the BPAT Business Practice "Simultaneous Submission Window Processing".

Short-term Preemption and Competition (P&C)

 Purpose: Manage the granting of short-term requests in the absence of sufficient ATC.

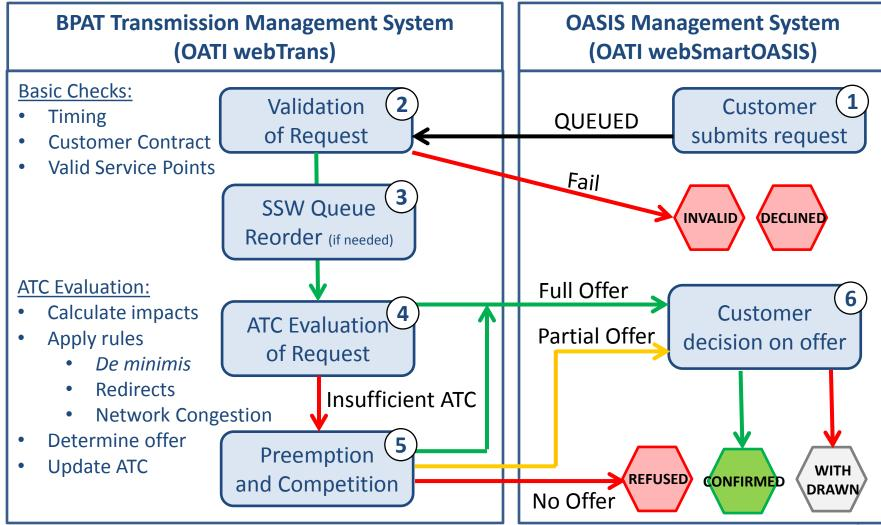
POWER

- A customer reservation can be confirmed but <u>conditional</u>. "Conditional" means that for a certain time (outlined in the BPA OATT), granted request and reservation capacity can be challenged by other higher-priority requests:
 - Preemption: Capacity is superseded without Right of First Refusal.
 - Competition: Capacity is only recalled following Right of First Refusal.
- Once a reservation becomes "Unconditional", it is safe from P&C.
- A short-term TSR is considered for P&C if the ATC evaluation fails. The final offer depends on the outcome of the P&C process.
- Short-term P&C is administered by the OATI P&C Module (PCM).
- BPAT has implemented short-term P&C for only Monthly and Weekly service.
 Daily and Hourly Original requests and all Redirects are currently excluded.
 - BPA's full implementation is pending FERC and OATI adoption of related NAESB standards.
- See section 13.2 (iv) of the BPA OATT and BPAT Business Practice "Preemption of Short-Term Requests and Reservations".

ONNEVIL/LE

D

NNEVILLE POWER





Appendix

O W E R LEP ONNEVI L

0 R

TSR Processing Invalid field in TSR. Final QUEUED State Initial datus REFUSED RECEIVED Acknowledgement TSR denied to due Final that Queued TSR lack of ATC. Stat has been received and is being evaluated. including for completing the required ancillary services. Terms & conditions Final are unacceptable or State contractual terms and conditions have not been met. STUDY Some level of study is Final required or A non-CONFIRMED State is being TSR is preempted performed by another TSR. to evaluate the TSR. O Customer fails to inal confirm or withdraw New State request within the proposed required time offer price or period. capacity granted is less than capacity requested TSR withdrawn from any further Final action. State (Prior to Legend CONFIRMED) ⊕ Reservation Indicates new Timing proposed bid price. Regmnt Begins _ (Table 4-2) Confirmation of If reservation request ACCEPTED posted (1)was Preconfirmed and MW Granted = MW TSR. ACCEPTED Requested status goes Status Set by: TSR approved and to Confirmed OASIS immediately. accepted at designated offer price and capacity granted. A CONFIRMED TSR Status Designated by: Final is voided by mutual State Customer agreement with TP & Customer Initiated customer. Action A CONFIRMED TSR is Final displaced by a higher State Status Designated by: priority reservation & Seller customer has not Version 0.6

A D

R

U

R

A

τ

exercised ROFR.

Seller Initiated Action

Base ETC for Flow-Based Constraints (cont.)

N N E V I

All values are for example only

Total FCRPS Big 10 Obligation: 10,000 MV	V
	UC Stressed: UC = 7000
Distribution of obligation:	3000 remains \rightarrow LC = 1800 LS = 1200
UC: 50% LC: 30% LS: 20%	
Values vary by season and year	LS Stressed: LS = 3500
	6500 → UC = 4063 LC = 2437
Stressed zone peak values:	
UC: 7000 LC: 6000 LS: 3500	LC Stressed: LC = 6000
Forecasted values updated yearly	4000 → UC = 2857 LS = 1143

Upper Columbia: Grand Coulee, Chief Joseph Lower Snake: Lower Granite , Little Goose, Lower Monumental, Ice Harbor Lower Columbia: McNary, John Day, The Dalles, Bonneville